

any moons have come and gone since your boats departed on the journey to Karuba. Once you arrive on the island, each player will lead an expedition team of four adventurers. Now you just have to navigate your way through the dense jungle to make it to the temples. "Just" may be something of an understatement; the ancient jungle trails have to be found and uncovered first! Hurry up and be the first to reach the temples to collect the most valuable treasures. Many paths have dead ends and you need to be patient to find the right/best way (through the jungle). Look! A gold nugget! You can pick it up and collect it, same applies to the shiny crystals along the paths.

AIM OF THE GAME

The expedition team with the most valuable treasures wins.

GAME CONTENTS



64 crystals (worth 1 point)



12 gold nuggets (worth 2 points)



16 temple treasures (worth 2, 3, 4 or 5 points and colored brown, blue, purple and yellow)



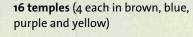






16 adventurers (4 each in brown, blue, purple and yellow)





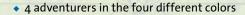


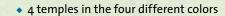
144 jungle tiles (36 tiles each, numbered from 1 to 36 in red, gray, green and light brown)

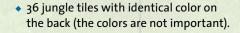


PREPARATION

Players take an island each and place it in front of them. In addition, every player will receive the following:









In front of each temple there should be as many temple treasures as there are players. Depending on the number of players take treasures with the following values:

2 players: 5, 3 3 players: 5, 3, 2 4 players: 5, 4, 3, 2





Create a face up stack for each treasure color (4 stacks in total), and place the stacks in the middle of the table, sorted in descending order of value. Place the other temple treasures back in the box.

Example:

For a three-player game, take the three temple treasures with the values 5, 3 and 2 in the colors brown, blue, yellow and violet. Create four stacks, each with the treasure worth 2 points at the bottom and the treasure worth 5 at the top of the stack.

Place the crystals and gold nuggets somewhere, easy to reach, in the middle of the table.





ADVENTURER AND TEMPLE

Before each game, players cooperatively decide where to place their adventurers and temples.

Each island should have all the adventurers and temples placed in exactly the same positions; in other words all of the islands must look the same before the game. Place the adventurers on the numbers on the beach and place the temples on the numbers in the jungle.

Each player chooses an adventurer and places it on any number on the beach. Next, place the temple of the same color on a number in the jungle, (a minimum of 3 numbers distance between an adventurer and temple of the same color). All of the other players then place their adventurers and temples of the same color on these numbers as well. (All adventurers and temples are set up in this way, so that in a three-player game, one player determines the position of two adventurers and two temples, whereas in a two-player game both players decide twice.)

Example:

Henriette chooses the blue adventurer and places it at 20 degrees on the beach. She places the blue temple at 100 degrees in the jungle. Miriam, Christina and Luis also place their blue adventurers on their islands at 20 degrees on the beach and the blue temple at 100 degrees in the jungle.

Miriam places the yellow adventurer at 90 degrees on the beach and the yellow temple at 10 degrees in the jungle. Her teammates do the same.

Christina places the purple adventurer at 110 degrees on the beach and the purple temple at 60 degrees in the jungle. Her teammates do the same.

Luis is left with the brown adventurer, and he places it at 60 degrees on the beach. He places the brown temple at 70 degrees in the jungle. His teammates do the same.



Here is what the islands could look like

Draw straws to determine which player will be leader of the expedition. This player shuffles their 36 jungle tiles well, and places them in a face

down stack in front of their island.

The other players sort their 36 tiles according to the numbers and place them face up around their island.



HOW TO PLAY

Each player plays only on their own island card while racing to beat the other players in the hunt for the most valuable temple treasures. Use the tiles to build paths along which the adventurers move to get to the temple of the same color. On their way, the adventurers can collect crystals and gold nuggets, which also count as treasures at the end of the game.

The expedition leader reveals the topmost tile of their stack and calls out the number on this tile in a clear voice. All the other players look for this tile in their stockpile at the same time. You now have two options of what to do with this tile (Options A & B described below). Once each player has performed option A or B, then the expedition leader uncovers another tile, etc.

A. LAY TILE ON THE ISLAND

- You may only lay tiles on free fields.
- The tile must be placed so that the number is in the upper left hand corner of the tile.
- Tiles do not have to be placed next to other tiles, but placed be laid on any field in the island grid.
- You may create paths where tiles without paths border each other and thereby lead to a dead end. (See image)
- If a tile with a crystal or gold nugget is uncovered, everyone takes the appropriate item from the middle of the table and places it on this tile. At the end of the game you will receive points for crystals and gold nuggets collected by your adventurers during the play.

Allowed:

Single tiles on the board that don't connect to another path

Allowed:

Tiles with paths bordering tiles that create a dead end



Not allowed:

Tiles where the numbers are not in the upper left hand corner

Not allowed:

Tiles placed outside or not entirely on the grid

Tip: Always make sure that an adventurer or temple is not accidentally blocked and thus stranded in a dead end.

B. DISCARD TILE AND MOVE ADVENTURER



If you discard a tile, you can move an adventurer. This is how your adventurers collect gold and crystals, and how they reach the temple of the same color.

- For each discarded tile, you may move an adventurer as many steps, in any direction, as there are paths leading to the edge of the discarded tile (you may move 2, 3 or 4 steps, depending on the discarded tile).
- A step is always one tile forwards.
- Adventurers may only move along the paths.
- Only one adventurer may occupy each tile, and leaping over them is not allowed.
- At intersections adventurers may turn in any direction.
- Movement points may not be distributed amongst several adventurers.
- Movement points may be forfeited.





Example:

This tile has 3 paths leading to the edge of the tile. A player who discards it can move an adventurer of their choice a maximum of 3 steps along their path.

Collect gold nuggets and crystals

In order to collect gold nuggets or crystals, an adventurer must finish their turn on the tile in question, and forfeit any additional movement points.

Take the treasure off the tile and place it on the picture of the adventurer to the left of the island map. Crystals and gold nuggets remain there until the end of the game and are counted as victory points in the final scoring. You do not have to collect gold nuggets and crystals and may pass by them.

Reaching a temple

Once an adventurer moves to a temple (i.e. to the degree where the temple is), the corresponding player takes the most valuable treasure of this temple color remaining from the middle of the table, and places it in front of them. The adventurer will then stay put at the temple until the end of the game. If several players reach a temple of the same color in the same turn, each of them receives the same number of victory points: One player takes the most valuable treasure of this temple from the stack. The others take the less valuable treasures from the same stack, and make up the difference with crystals from the crystal stockpile.

Example:

Luis has reached the brown temple with his brown adventurer and taken the brown treasure worth 5 points. Miriam and Christina both reach the brown temple with their brown adventurers in a later round. Miriam takes the treasure worth four points. Christina receives the treasure worth 3 points and takes an additional crystal from the stockpile. This means that Miriam and Christina both receive 4 victory points for reaching the brown temple.

END OF THE GAME

The game ends when

- the last of the 36 jungle tiles is uncovered by the expedition leader, or
- all 4 adventurers of one player have reached their temples, whichever occurs first.

The winner is the player with the most points as scored below:

Temple treasures (printed value)

gold nuggets (2 points each)

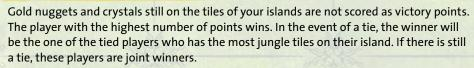
crystals (1 point each)



+







Author: Rüdiger Dorn Illustrator: Claus Stephan

Editor: Jürgen Valentiner-Branth

© HABA-Spiele Bad Rodach 2015, Art.-Nr. 300932

QUICK REFERENCE GUIDE

GOAL

Move your adventurers to the temples of the according color and collect gold, crystals and temple treasures.

PREPARATION

- Each player takes the following:
 1 island, 4 adventurers, 4 temples, 36 jungle tiles with identical color on the back
- Place temple treasures in 4 stacks in the middle of the table, most valuable treasures on top, others in descending order depending on number of players (2 players 5/3, 3 players 5/3/2, 4 and 5 players 5/4/3/2)
- Set the scene: Each player places an adventurer on a number on the beach and the temple of the same color on a number in the jungle.
 Game set up is identical on each island before the start of the game.
- Expedition leader: Places shuffled jungle tiles covered as a stack in front of them
- Other players: Sort their jungle tiles by number & place face up around their island.

HOW TO PLAY

- Expedition leader turns a jungle tile face up and calls out the number on it
- All of the players look for the same jungle tile
- Option A: Lay jungle tile on the island
- Option B: Discard jungle tile and move adventurer (one step for every path leading to the edge of the jungle tile)
- Your turn ends on a jungle tile with gold/crystal: Collect gold/crystal
- Your turn ends on a temple: Take the most valuable of the remaining temple treasures in the temple's color

END OF THE GAME

- Last jungle tile turned face up by the expedition leader or
- A player has moved all adventurers to their temples

Most points (temple treasures + 2 points per gold + 1 point per crystal) = Winner